

Organizational **Diagnosis & Design** Certification

Shaping a High-Performance Organization

Deepen Your Skills Transform Your Organization Improve Your Results



www.HPOGlobalAlliance.com

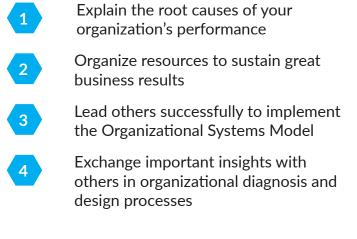
The Organizational Systems Model



We use the Organizational Systems Model as the guiding framework for the certification process. This tool is considered profound in its utility for addressing complex organizational issues. This means that using the Organizational Systems Model as a template for the processes of diagnosis and design will help you reshape your organization to achieve improved performance.

KEY TAKEAWAYS

Once you are certified in using The Organizational Systems Model, you will be better able to:





Identify priorities for transforming the organizational capabilities that lead to better business results



Create an organizational action plan to handle future challenges

"Dave delivers an exceptional workshop bringing to life the reason why we need these skills and how to go about delivering the same workshop within our own businesses. He walks the talk and gives you a full experience that builds deeper learning. Personally, it is what my current confidence and competence are based on – those 5 simple days set the course." –Senior HR Manager, Procter and Gamble

Phase I Workshop

A three-day workshop devoted to equipping you to use the model for diagnosis and design

Day1

- Introductions and Workshop
 overview
- OSM Overview
- The Processes of Diagnosis and Design
- Case Study: Diagnosis Simulation (small groups)
- Tips for Presenting Material
- Individual Presentation
 Preparation

- Day 2
- Individual Presentations
- Design Process Overview: Case
 Example
- Design Simulation I: Strategy & Organizational Capabilities (small groups)
- Organizational Lifecycles and the Survival Code
- Design Simulation II: Processes (small groups)
- Designs Tools for Effective Organizations
- Design Simulation III: Other Systems - Structure, Rewards, People (small groups)

Day 3

- Design Simulation continued
- Organizational Viruses
- Design Simulation IV: ELiminating a Virus (small groups)
- Shaping an Effective implementation Plan
- Design Simulation V: Sharing an Implementation Plan with Others (small groups)
- Planning and Pre-Work for Session II

Phase II Implementation

Approximately 6-8 weeks between sessions to use the model in your work with an actual client group

Phase III Workshop

A two-day workshop focusing on questions and issues from Phase II and best practices from many industries and cultures.

Day 1

- Systems Thinking Exercises
- Back Home Project Reports
 Lessons Learned
 - How to Handle Tough Issues
 - Best Practices
- Priority Questions, Issues, Content (set the agenda)
- The Bureaucracy Code
- Design Tools and Deeper Dive
- Corporate Examples of Design Tools
- Issues/Questions

"Our HR manager had very little experience in organization design before she attended this workshop. Her backhome project was to integrate the warehouse functions, personnel, and management into the packing operation. This provided greater process reliability, expanded skills, and multiple career paths for warehouse personnel. This was a prelude to a larger design change for the site, following the same principles. Today, the plant maintains its highest process reliability and employs its most capable workforce and leadership team in its history."

-Plant Manager, J.M. Smucker Co.

Day 2

- Design Case Study (small group)
 - Disney Video Case Example
 - ⁻ Leading a Change in Culture
- Systems Thinking Video Case
- Client Implementation Case Successes
- Address Final Questions
- Plan Further Coaching and Networking

www.HPOGlobalAlliance.com



Our Approach: Learning by Doing

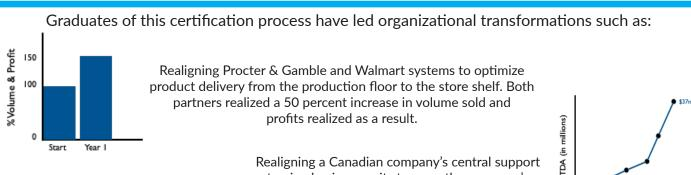
You will gain experience in three critical roles: presenter, participant, and group facilitator

In each simulation, you will be a participant in the design work to be done and will also facilitate your group in some of the specific tasks. Debriefs will always consider the perspectives of the participant, facilitator, and consultant.

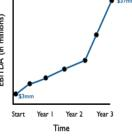
Bottom Line: you will redesign a real-world organizational scenario that requires skillful diagnosis, design, and strategic implementation

Because of our total package – tools, simulations, coaching – you will come away with a deeper skill level and a wider coaching network to exceed your past results

Client Successes

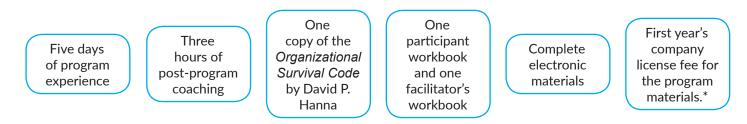


to nine business units to grow the company's EBITDA from \$3 million to \$37 million in three years.



Cost & Logistics

Tuition is USD 5,000 per person. This includes:



*The license includes the electronic tools (Powerpoint slide deck, participant manual, diagnosis and design worksheets) and permits your company to reproduce these materials on an unlimited basis. Please note that this license is renewable annually for a \$5,000 renewal fee. Without this license, you would be required to purchase the intellectual property (all paper materials) from HPO Global Alliance for each session you wish to conduct.

To apply for certification, click on this link:

hpoglobalalliance.com/products/organization-diagnosis-design-certification-program/

For more information call +1 888.655.5388

Or email us at: info@HPOGlobalAlliance.com



www.HPOGlobalAlliance.com